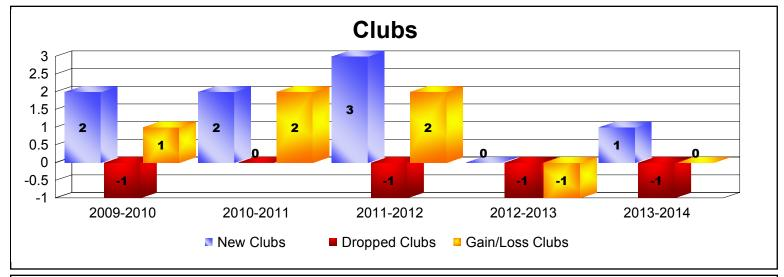
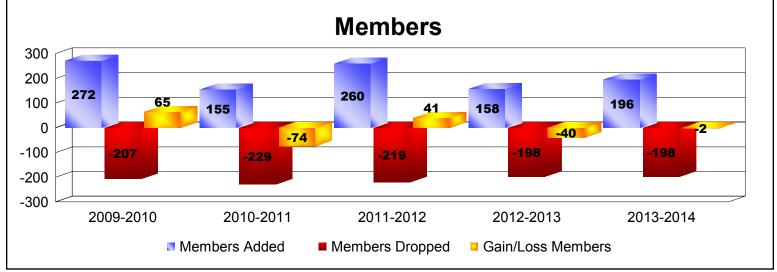
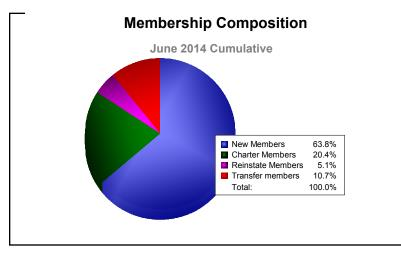
District 201V5

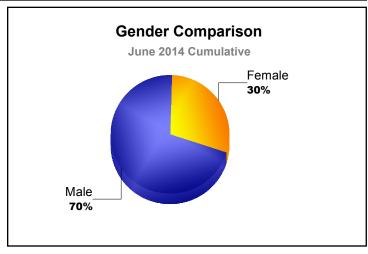
As of June 2014 Cumulative

Year	New Clubs	Dropped Clubs	Gain/ Loss Clubs	New Members	Charter Members	Reinstate Members	Transfer Members	Total Member Added	Total Members Dropped	Gain/ Loss Members
2009-2010	2	-1	1	147	45	6	74	272	-207	65
2010-2011	2	0	2	104	40	2	9	155	-229	-74
2011-2012	3	-1	2	141	100	5	14	260	-219	41
2012-2013	0	-1	-1	140	2	4	12	158	-198	-40
2013-2014	1	-1	0	125	40	10	21	196	-198	-2
Average	2	-1	1	131	45	5	26	208	-210	-2









MBR0065 Page 1 of 1 9/2/2014 12:30:03PM